AQUAPLAY

A new Tool for Online Education on WAMU-NET website

to raise awareness and involve young generations on environmental challenges, protection of water heritage and culture by coloring!







AQUAPLAY

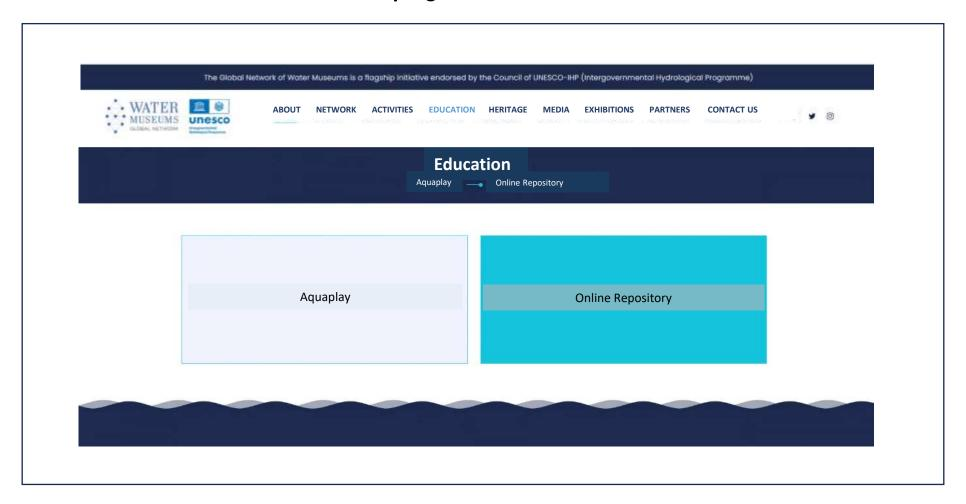
How to have access to online coloring in 5 steps (from september 2024)







1) From the Homepage, select the EDUCATION menu



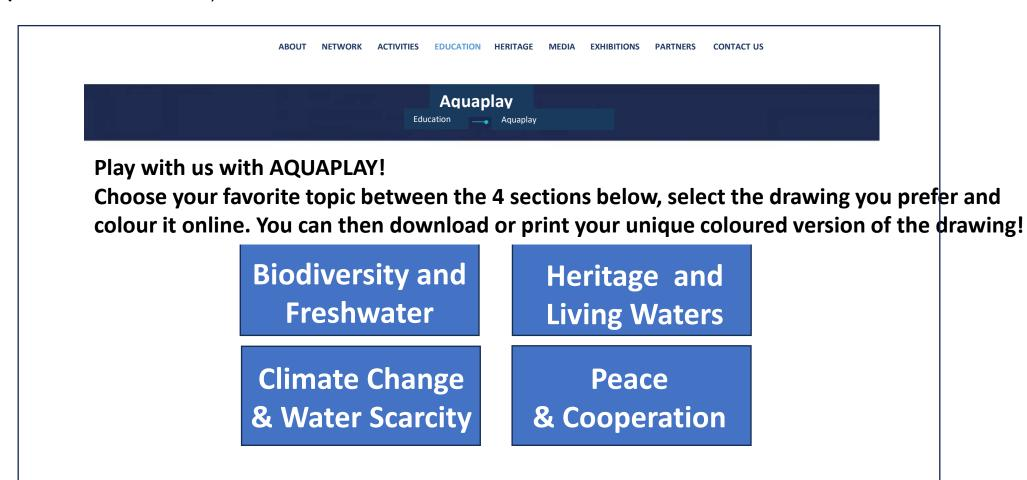








2) In EDUCATION, click on AQUAPLAY and choose one of the 4 thematic areas











3.a) Choose the drawing you wish to colour / an example: «Water Heritage»

Clicking on the drawing of your choice, you will be automatically redirected on UACE Platform, to colour the B/W version of it online





Play with us with AQUAPLAY!

Choose your favorite topic between the 4 sections below, select the drawing you prefer and colour it online. You can then download and print your unique coloured version of the drawing









Title: TBC - Author: TBC

Museum: Mio-ECSDE, Greece

(link to the web page of the Museum)



AQUAPLAY





3.b) Choose the drawing you wish to colour / an example: «Biodiversity»

ACTIVITIES EDUCATION HERITAGE **Biodiversity** Clicking on the drawing of your Play with us with AQUAPLAY! choice, you will Choose your favorite topic between the 4 sections below, select the drawing you prefer and colour it online. be automatically You can then download or print your own and unique coloured version of the drawing! be redirected on **UACE Platform**. to colour the B/W version of it online Title: European Crayfish (Astacus astacus) Author TBC Museum: Aquatika, Freshwater Aqurium, Croatia (link to the web page of the Museum)

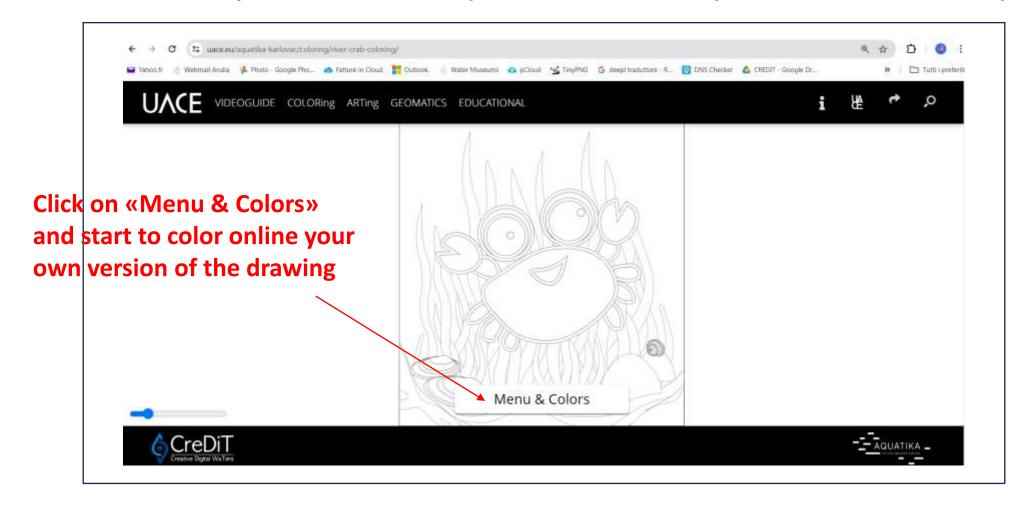








4.a) Colour online your own and unique version drawing on UACE interactive platform



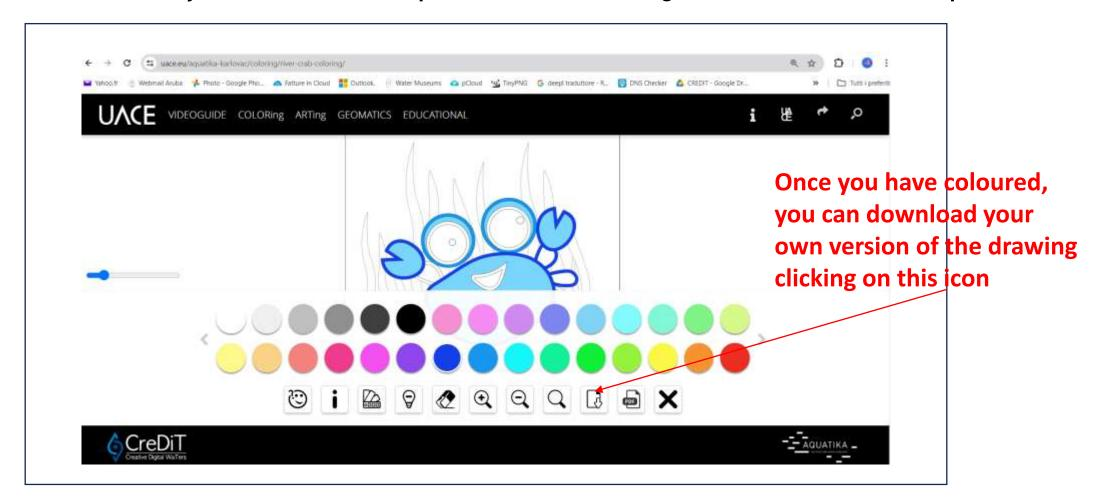








4.b) Colour online your own and unique version drawing on UACE interactive platform











or

5) Download a B/W layout of the drawing to print and color at home











